Step 1: Create a Case/ Submit Document (s)




My Help Center

Create Case

Sign Out

Need money for school? Need help completing the FAFSA? No worries! The Reynolds Financial Aid Office will be hosting several FAFSA Workshops! Click here for more information.



Track My Progress

View the status of your financial aid or student accounts.

Live Chat
Connect to live chat support 24/7!

Create a Case/Submit Document(s)

Create a web case to ask a question or submit document(s)!

Contact Us

J Call 1 855-874-6682

Chat

Available 24/7/365

IMPORTANT PARENT NOTICE!

Common Questions

When will I get my refund and how do I get it?

When will my financial aid disburse?

How do I submit documents to the Financial Aid Office?

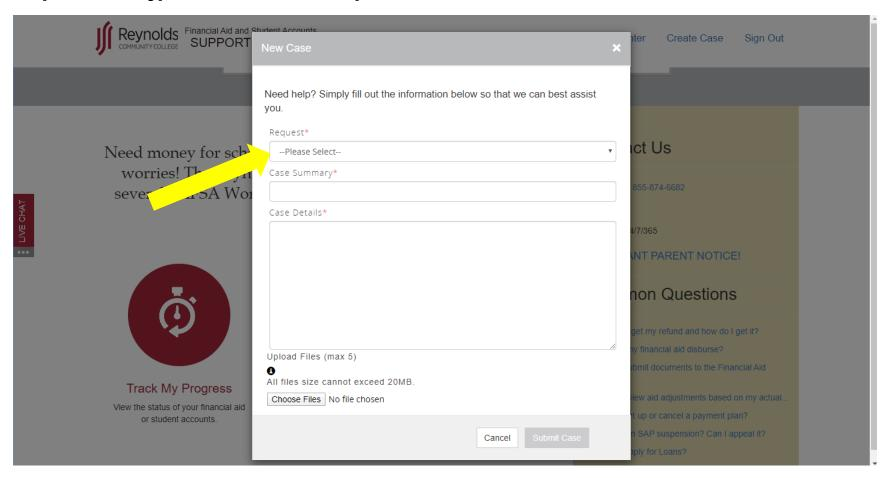
How can I view aid adjustments based on my actual...

How do I set up or cancel a payment plan?

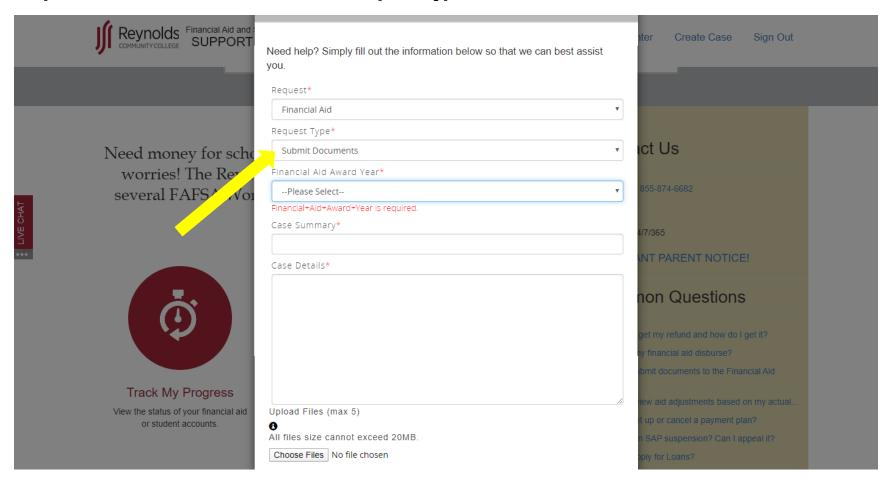
Why am I on SAP suspension? Can I appeal it?

How do I Apply for Loans?

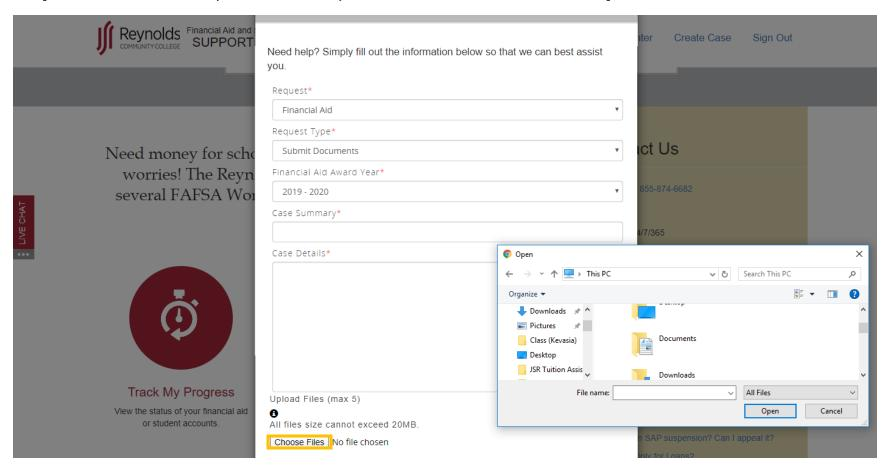
Step 2: Select type of Financial Aid Request



Step 3: Select "submit documents" for request type



Step 4: Select Aid Year, Choose Files, then select document to be uploaded



Step 5: Submit Case

